## **Spring Selection Guide**

To determine a basic spring setup for the Rancho Buggy, Wheel Rate and Suspension Frequency must be known. **Wheel Rate** is the actual spring rate at the wheel. The value is measured in lbs/inch or N/mm. **Suspension Frequency** is the number of oscillations of the suspension over a given time period when a load is applied. The value is measured in cycles per second or hertz (Hz).

I. As a guideline only, choose the following suspension frequencies that best describes your type of off-road driving:

For rock crawling up to 15 mph, start with .75 Hz on the front & .93 Hz on the rear.

For 4wd accessible trails up to 30 mph, start with 1.1 Hz on the front & 1.375 Hz on the rear.

For general on & off-road driving, start with 1.35 Hz on the front & 1.688 Hz on the rear.

II. Calculate the Wheel Rate (WR) for a given frequency.

WR = 
$$\left(\frac{SF}{3.128}\right)^2$$
 Y

SF=Suspension frequency

Y=Sprung weight (weight of vehicle actually sitting on spring)

III. Calculate the Motion Ratio (MR).

$$MR = \left(\frac{D1}{D2}\right)^2$$

A-Arm Suspension:

D1=Distance from spring centerline to control arm inner pivot center

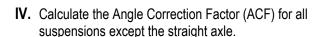
D2=Distance from outer ball joint to control arm inner pivot center

Link Suspension:

D1=Distance from lower spring mount to frame pivot D2=Distance from axle pivot to frame pivot

Straight Axle Suspension:

MR=1



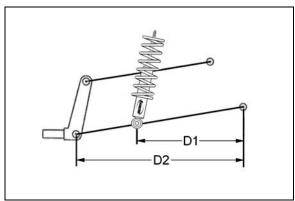
A=Spring angle from vertical

Angle	0°	3∘	6°	90	12°
ACF	1	.9986	.9945	.9877	.9782

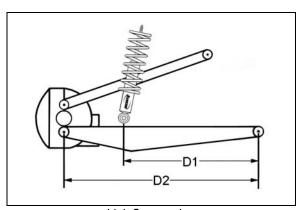
V. Calculate the desired Spring Rate (SR).

$$SR = \frac{WR}{(MR)(ACF)}$$

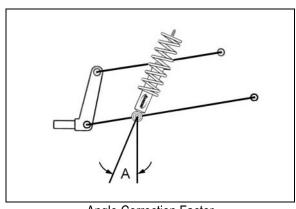
WR=Wheel rate MR=Motion ratio ACF=Angle correction factor



A-Arm Suspension



Link Suspension



Angle Correction Factor

## **Dual Spring Setup**

On dual spring setups, the coil with the larger diameter wire is the main spring and the coil with the smaller diameter wire is the tender spring. The combination of main and tender springs creates a primary and secondary spring rate. The primary spring rate adds both coils in parallel. The secondary spring rate is equal to the main spring rate.

**VI.** Use the following formula to calculate primary spring rate (Xp):

$$Xp = \frac{(Xt)(Xm)}{Xt + Xm}$$

Xt=Spring rate of tender spring Xm=Spring rate of main spring

